


RF EXPOSURE EXEMPT REPORT

MANUFACTURER	Winners'Sun Plastic & Electronic (Shenzhen) Co., Ltd.
PRODUCT NAME	: TravelPod Selfie
MODEL NAME	: WS-21005
BRAND NAME	: ShiftCam
STANDARD(S)	: EN 50663:2017
RECEIPT DATE	: 2021-05-24
TEST DATE	: 2021-05-27 to 2021-06-04
ISSUE DATE	: 2023-07-17



NOTE: This document is issued by Shenzhen Morlab Communications Technology Co., Ltd., the test report shall not be reproduced except in full without prior written permission of the company. The test results apply only to the particular sample(s) tested and to the specific tests carried out which is available on request for validation and information confirmed at our website.



Shenzhen Morlab Communications Technology Co., Ltd. FL.1-3, Building A, FeiYang Science Park, No.8 LongChang Road, Block67, BaoAn District, ShenZhen , GuangDong Province, P. R. China
 Tel:
 86-755-36698555
 Fax:
 86-755-36698525

 Http://www.morlab.cn
 E-mail:
 service@morlab.cn



DIRECTORY

1. Technical Information	3
1.1. Manufacturer and Factory Information	3
1.2. Equipment Under Test (EUT) Description	3
2. Human Exposure to the Electromagnetic Fields Limit	4
3. Test Results	5
4. RF Exposure Assessment	6
Annex A General Information	7

Change History			
Version	Date	Reason for Change	
1.0	2023-07-17	First edition	





1. Technical Information

Note: Provide by manufacturer.

1.1. Manufacturer and Factory Information

Manufacturer:	Winners'Sun Plastic & Electronic (Shenzhen) Co., Ltd.
	Detai Industrial Park, 496 Huarong Road, Langkou Community,
Manufacturer Address:	Dalang Sub-district, Longhua District, Shenzhen, Guangdong, China
Factory:	Winners'Sun Plastic & Electronic (Shenzhen) Co., Ltd.
	Detai Industrial Park, 496 Huarong Road, Langkou Community,
Factory Address:	Dalang Sub-district, Longhua District, Shenzhen, Guangdong,
	China

1.2. Equipment Under Test (EUT) Description

Product Name:	TravelPod Selfie
Sample No.:	1#
Hardware Version:	V1.1
Software Version:	V1.0
Frequency Bands:	Bluetooth: 2402MHz-2480MHz
Bluetooth Version:	4.2
Modulation Mode:	GFSK
Antenna Type:	PCB Antenna
Antenna Gain:	-3.01dBi

Note 1: This test report is variant from the original report (Report No.: SZ21050259S01, Model: WS-21005), based on the similarity between before, only changed the product name and brand name. No other changes. The changes do not affect the test results.

Note 2: Additions to, deviation, or exclusions from the method shall be judged in the "method determination" column of add, deviate or exclude from the specific method shall be explained in the "Remark" of the above table.

Note 3: When the test result is a critical value, we will use the measurement uncertainty give the judgment result based on the 95% confidence intervals.





2. Human Exposure to the Electromagnetic Fields Limit

Systems operating under the provisions of this section shall be operated in a manner that ensures that the public is not exposed to radio frequency energy levels in excess of the following limits.

For frequency range 10 MHz to 10 GHz

- 1. The basic restriction at frequencies between 10 MHz and 100 GHz is on localized SAR in the head. Any device with output power below 20 mW cannot produce an exposure exceeding this restriction under the most pessimistic exposure conditions.
- 2. The basic restriction is 2 W/kg so any unit which supplies less than 20 mW (=2/100W) from its antenna port, averaged over 6 minutes, will meet the basic restriction.

> For frequency range 10 GHz to 300 GHz

- 1. The most conservative assumption is that all the transmitted power is absorbed within the specified area, therefore any device which supplies less than 20 mW will meet the basic restriction. The average time is equal to 68/f^{1.05} minutes (where f is in GHz).
- In the frequency range 10 GHz to 300 GHz, the basic restriction is 10 W/m² averaged over any 20 cm² of exposed area with a spatial maximum of 200 W/m² averaged over 1 cm².

> Criteria A: All electromagnetic fields

- If the average power emitted by apparatus operating in the frequency range 10 MHz 300GHz is less that or equal to 20 mW and the transmitting peak power is less than 20W then the apparatus is deemed to comply with the basic restrictions without testing. Averaging time is 6 minutes in the frequency range 10 MHz to 10 GHz. The average time is equal to 68/f^{-1.05} minutes (where f is in GHz) in the frequency range 10 GHz to 300 GHz.
- 2. If the total supply power or the input power to the circuitry producing the greatest emissions in the device is less than or equal to 20 mW then it is assumed that the emitted power is less than 20 mW.

Criteria B: Pulse modulated electromagnetic fields with pulse duration less than 30 microseconds

For pulses of duration less than 30 microseconds at frequencies between 300 MHz and 10 GHz, there is also a basic restriction on Specific energy absorption (SA). This is 2mJ kg⁻¹ in any 10g of tissue in the head. For most pulses, the SAR restriction will be more stringent, but for pulses with a repetition frequency of less than 100 Hz, the SA restriction will predominate. For devices producing pulses with repetition rates below 100 Hz, the average power should be less than 20 x prf mW (pulse repetition frequency, prf in Hz).





1. Bluetooth output power

Mode	Channel	Frequency (MHz)	E.I.R.P. (dBm)
	CH 00	2402	-2.90
BLE	CH 19	2440	-3.06
	CH 39	2480	-3.78

Note:

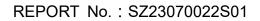
- 1. According to EN 62479:2010, output power level shall be the higher of the maximum conducted or equivalent isotropically radiated power (e.i.r.p.) source-based, time-averaged output power and it will be used for calculating exemption Limits for Routine Assessment.
- 2. The output power refers to report (Report No.: SZ23070022W01).



Tel: 86-755-36698555

Fax: 86-755-36698525 E-mail: service@morlab.cn

Http://www.morlab.cn





4. RF Exposure Assessment

Low-power Exclusion Level P_{max} based on considerations of SAR:

When SAR is the basic restriction, a conservative minimum value for P_{max} can be derived, equal to the localized SAR limit (SAR_{max}) multiplied by the averaging mass (m):

$P_{\max} = SAR_{\max} \cdot m$

Example values of P_{max} according to Equation (A.1) are provided in Table A.1 for cases described by the ICNIRP guidelines [1], IEEE Std C95.1-1999 [2] and IEEE Std C95.1-2005 [3] where SAR limits are defined.

> Standalone Transmission Assessment:

The E.I.R.P. of Bluetooth at worst case is -2.09dBm→0.618mW, which is less than the exempt condition, 20mW specified in EN 50663.

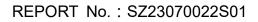
> Simultaneous Transmission Assessment:

There is only one Bluetooth transmitter in this device, therefore simultaneous transmission assessment is not required.

Conclusion

According to EN 50663:2017, this device complies with EMF basic restrictions and SAR measurement is not required.







Annex A General Information

1. Identification of the Responsible Testing Laboratory

Laboratory Name:	Shenzhen Morlab Communications Technology Co., Ltd.
	FL.1-3, Building A, FeiYang Science Park, No.8 LongChang
Laboratory Address:	Road, Block 67, BaoAn District, ShenZhen, GuangDong
	Province, P. R. China
Telephone:	+86 755 36698555
Facsimile:	+86 755 36698525

2. Identification of the Responsible Testing Location

Name:	Shenzhen Morlab Communications Technology Co., Ltd.	
	FL.1-3, Building A, FeiYang Science Park, No.8 LongChang	
Address:	Road, Block 67, BaoAn District, ShenZhen, GuangDong	
	Province, P. R. China	

____ END OF REPORT



Shenzhen Morlab Communications Technology Co., Ltd. FL.1-3, Building A, FeiYang Science Park, No.8 LongChang Road, Block67, BaoAn District, ShenZhen , GuangDong Province, P. R. China Tel: 86-755-36698555 Http://www.morlab.cn Fax: 86-755-36698525

E-mail: service@morlab.cn

Page 7 of 7